

Mapping of the IFI product list in CESEE

Miroslav Kollar EIB

Vienna Initiative Luxembourg, 14.6.2018



Completing the product list data file

STOCK TAKING – WHAT DATA WE HAVE AND WHAT IS MISSING:

- EBRD input: need to confirm the 2017 data update
- WB/IFC: ensure that the data cover World Bank, IFC and MIGA
- EIB: need to clarify the EU mandates data
- All: need to make sure the country coverage is broadly the same, and add short definition of the policy priorities

A QUANTITATIVE DATA COLLECTION TO INCLUDE INTO THE WG REPORT:

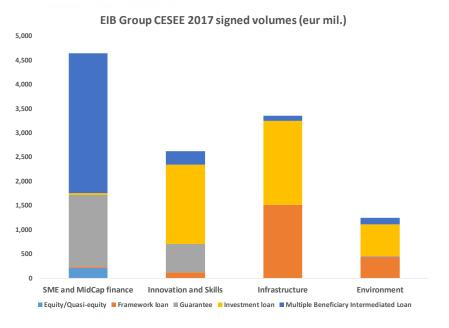
Policy objectives

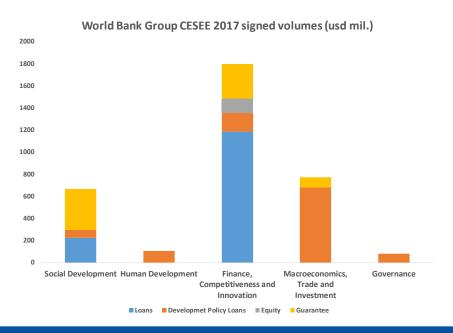
Product categories

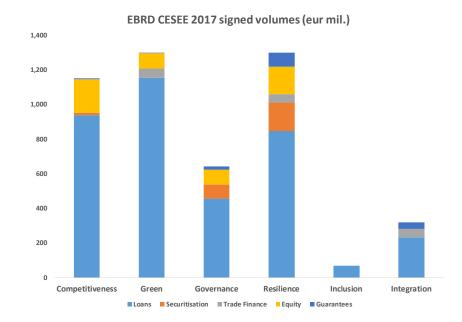
Volume signed in 2017

Output in the report: chapter describing the areas of emphasis of IFI activity, plus illustrating it graphically. In addition, we include the full product list in the appendix.

Caveat: the policy objectives breakdown differs by institution, so comparison of actual revealed preference is not easy.

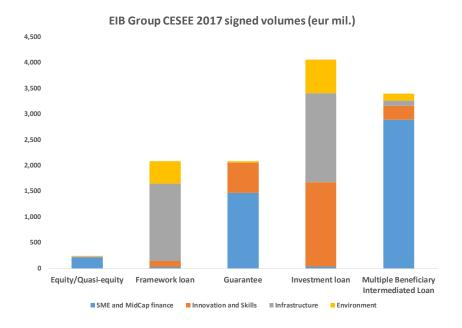


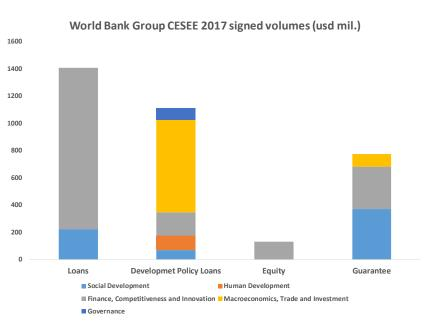


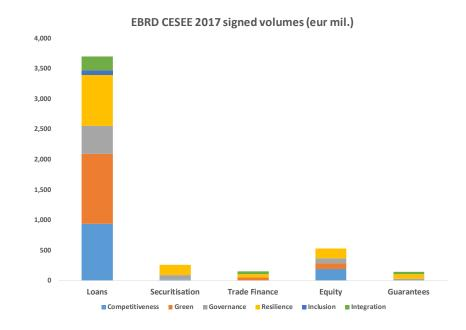


IFIs volume in CESEE by priorities:

- SMEs & Infra for EIB
- Resilience, green, competitiveness for EBRD
- Finance, Competitiveness, Innovation for World Bank





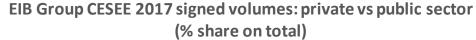


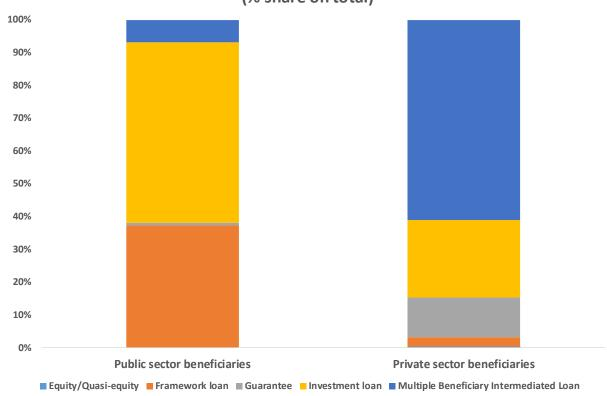
IFIs volume in CESEE by instruments:

 More need for equity finance in order to boost innovation in CESEE?



Beneficiaries differentiation: EIB case





EIB signed volume in CESEE in 2017 by beneficiary type:

- Shows the type of instruments mostly used for private sector
- Ideal to obtain the same information from other IFIs



Suggesting a regular data collection/ update as part of the VI

LAST STEPS:

- Addressing the missing pieces in IFI data input + public private data breakdown for other IFIs
- Final report to include the data for each IFI, discussion of the results and a full product list
- As part of the WG recommendations, we suggest to collect the same data (actual product list + the quantities) and publish it on the VI website annually